
# Thin-Film RF/Microwave Directional Couplers DB0402 3dB 90° Coupler General Information





### **ITF TECHNOLOGY**

The ITF 3dB LGA Coupler is based on thin-film multilayer technology. The technology provides a miniature part with excellent high frequency performance and rugged construction for reliable automatic assembly. The ITF Coupler is offered in a variety frequency bands compatible with various types of high frequency wireless systems.

#### **APPLICATIONS**

• 4G LTE

• 5G LTE

Automotive

Industrial

Mobile communications

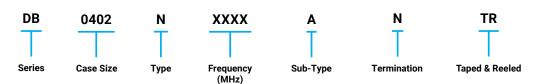
GPS

- Satellite TV receivers
- Base Stations
- Vehicle location systems
- Wireless LAN's

### **FEATURES**

- Inherent Low Profile
- Self Alignment during Reflow
- Excellent Solderability
- Low Parasitics
- Better Heat Dissipation

### HOW TO ORDER



### **QUALITY INSPECTION**

Finished parts are 100% tested for electrical parameters and visual characteristics. Each production lot is evaluated on a sample basis for:

- Static Humidity: 85°C, 85% RH, 160 hours
- Endurance: 125°C, I<sub>R</sub>, 4 hours

#### **TERMINATION**

Nickel/Lead Free solder coating compatible with automatic soldering technologies: reflow, wave soldering, vapor phase and manual.

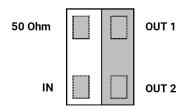
#### **OPERATING TEMPERATURE**

-40°C to +85°C

#### **POWER HANDLING**

1W (Continuous)

### **TERMINALS (TOP VIEW)**




\* 50 Ohm external resistor must be placed between 50 Ohm terminal and GND plane

KUDEERA The Important Information/Disclaimer is incorporated in the catalog where these specifications came from or available online at www.kyocera-avx.com/disclaimer/ by reference and should be reviewed in full before placing any order.

# Thin-Film RF/Microwave Directional Couplers DB0402 3dB 90° Coupler DB0402N3200ANTR





### **ITF TECHNOLOGY**

The ITF 3dB LGA Coupler is based on thin-film multilayer technology. The technology provides a miniature part with excellent high frequency performance and rugged construction for reliable automatic assembly. The ITF Coupler is offered in a variety frequency bands compatible with various types of high frequency wireless systems.

### APPLICATIONS

- 4G LTE
- 5G LTE
- Base Stations
- Automotive
- Industrial

#### FEATURES

- Inherent Low Profile
- Self Alignment during Reflow
- Excellent Solderability
- Low Parasitics
- Better Heat Dissipation

### HOW TO ORDER



### **QUALITY INSPECTION**

Finished parts are 100% tested for electrical parameters and visual characteristics. Each production lot is evaluated on a sample basis for:

- Static Humidity: 85°C, 85% RH, 160 hours
- Endurance: 125°C, I<sub>R</sub>, 4 hours

### **TERMINATION**

Nickel/Lead Free solder coating compatible with automatic soldering technologies: reflow, wave soldering, vapor phase and manual.

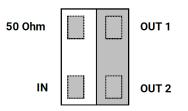
### **OPERATING TEMPERATURE**

-40°C to +85°C

## **POWER HANDLING**

1W

### **TERMINALS (TOP VIEW)**

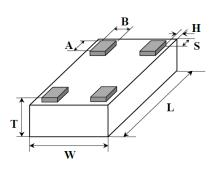


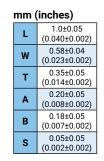
\* 50 Ohm external resistor must be placed between 50 Ohm terminal and GND plane



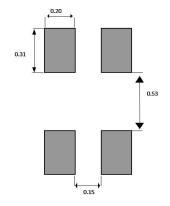


### **DIMENSIONS (BOTTOM VIEW)**





### **RECOMMENDED PAD LAYOUT (MM)**

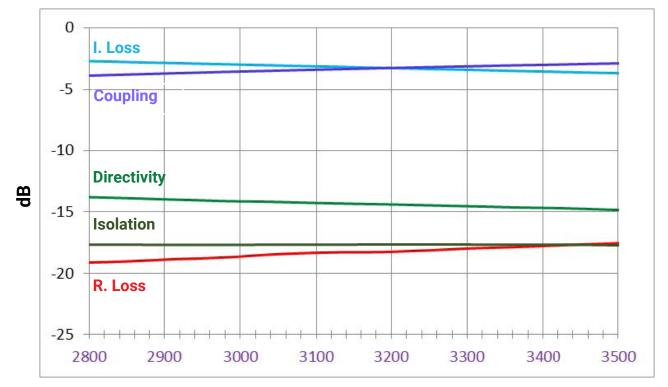


KUDEERA The Important Information/Disclaimer is incorporated in the catalog where these specifications came from or available online at www.kyocera-avx.com/disclaimer/ by reference and should be reviewed in full before placing any order.



Parameter	Min.	Тур.	Max.	Unit
Frequency	3000	3200	3400	MHz
Impedance	50			Ohm
Return Loss		-15		dB
Isolation	-15			dB
Insertion Loss		-0.5	-0.8	dB
Amplitude Balance		0.6	1.2	dB
Phase Balance (relative to 90°)		2	5	Degrees
Power Handling			1	Watts

### **TYPICAL ELECTRICAL PERFORMANCE**



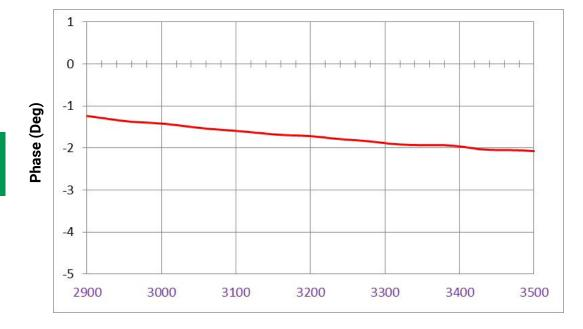
Frequency (MHz)

KUCERE KWXX The Important Information/Disclaimer is incorporated in the catalog where these specifications came from or available online at www.kyocera-avx.com/disclaimer/ by reference and should be reviewed in full before placing any order.

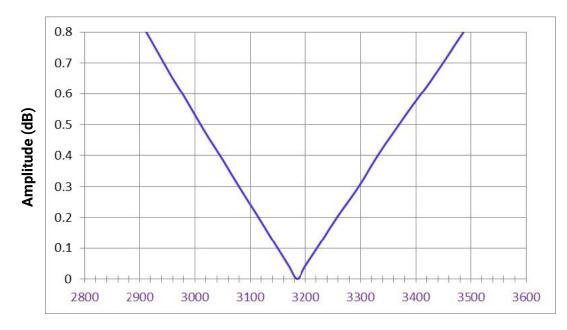
# Thin-Film RF/Microwave Directional Couplers DB0402 3dB 90° Coupler DB0402N3200ANTR



**PHASE BALANCE** 



### **AMPLITUDE BALANCE**



KYDCERE The Important Information/Disclaimer is incorporated in the catalog where these specifications came from or available online at www.kyocera-avx.com/disclaimer/ by reference and should be reviewed in full before placing any order.

TDS-RFM-0092 | Rev 1

- RF MICROWAVE PRODUCTS -

# **Thin-Film RF/Microwave Directional Couplers** DB0402 3dB 90° Coupler DB0402N3500ANTR





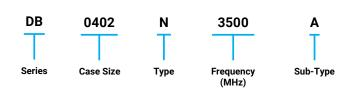
### **ITF TECHNOLOGY**

The ITF 3dB LGA Coupler is based on thin-film multilayer technology. The technology provides a miniature part with excellent high frequency performance and rugged construction for reliable automatic assembly. The ITF Coupler is offered in a variety frequency bands compatible with various types of high frequency wireless systems.

### **APPLICATIONS**

- Base Stations
- Mobile communications
- Satellite TV receivers
- GPS
- · Vehicle location systems
- Wireless LAN's

# **HOW TO ORDER**



### **QUALITY INSPECTION**

Finished parts are 100% tested for electrical parameters and visual characteristics. Each production lot is evaluated on a sample basis for:

- Static Humidity: 85°C, 85% RH, 160 hours
- Endurance: 125°C, I<sub>R</sub>, 4 hours

### **TERMINATION**

Nickel/Lead Free solder coating compatible with automatic soldering technologies: reflow, wave soldering, vapor phase and manual.

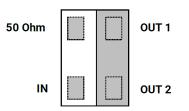
### **OPERATING TEMPERATURE**

-40°C to +85°C

## **POWER HANDLING**

1W


### **TERMINALS (TOP VIEW)**



\* 50 Ohm external resistor must be placed between 50 Ohm terminal and GND plane

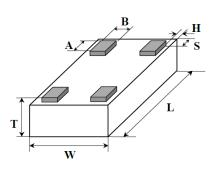
### **FEATURES**

- · Inherent Low Profile
- Self Alignment during Reflow
- Excellent Solderability
- Low Parasitics
- Better Heat Dissipation



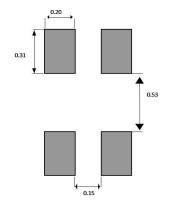


### **DIMENSIONS (BOTTOM VIEW)**



I	mm (inches)				
	L 1.0±0.05 (0.040±0.002)				
	w	V 0.58±0.04 (0.023±0.002)			
	т	0.35±0.05 (0.014±0.002)			
	Α	0.20±0.05 (0.008±0.002)			
	в	0.18±0.05 (0.007±0.002)			
	s	0.05±0.05 (0.002±0.002)			

### **RECOMMENDED PAD LAYOUT (MM)**



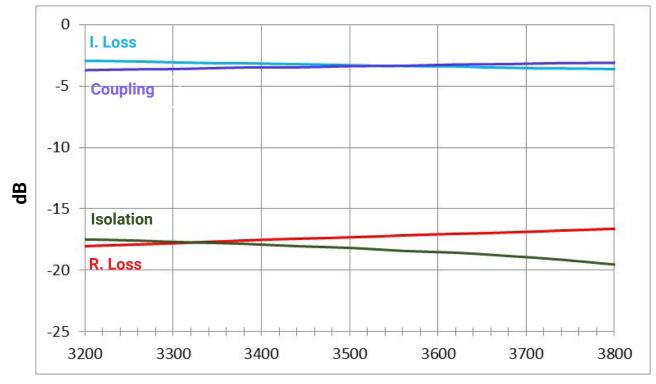
KIDCERE | The Important Information/Disclaimer is incorporated in the catalog where these specifications came from or available 1:XVXX

online at www.kyocera-avx.com/disclaimer/ by reference and should be reviewed in full before placing any order.



Parameter	Min.	Тур.	Max.	Unit
Frequency	3300	3500	3700	MHz
Impedance	50			Ohm
Return Loss	15			dB
Isolation	15			dB
Insertion Loss		-0.5	-0.8	dB
Amplitude Balance		0.6	1.2	dB
Phase Balance (relative to 90°)		2	5	Degrees
Power Handling			1	Watts

# **TYPICAL ELECTRICAL PERFORMANCE**



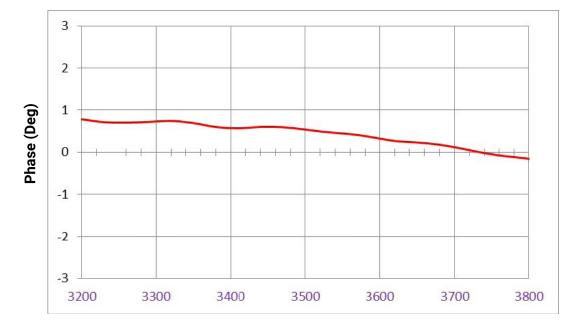
Frequency (MHz)

KUCERE KW/// The Important Information/Disclaimer is incorporated in the catalog where these specifications came from or available online at www.kyocera-avx.com/disclaimer/ by reference and should be reviewed in full before placing any order.

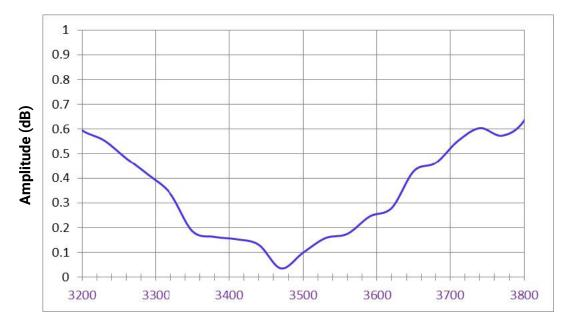
# Thin-Film RF/Microwave Directional Couplers DB0402 3dB 90° Coupler DB0402N3500ANTR



### **PHASE BALANCE**




# AMPLITUDE BALANCE



KYDCERE The Important Information/Disclaimer is incorporated in the catalog where these specifications came from or available online at www.kyocera-avx.com/disclaimer/ by reference and should be reviewed in full before placing any order.

# Thin-Film RF/Microwave Directional Couplers DB0402 3dB 90° Coupler DB0402N3700ANTR





#### **ITF TECHNOLOGY**

The ITF 3dB LGA Coupler is based on thin-film multilayer technology. The technology provides a miniature part with excellent high frequency performance and rugged construction for reliable automatic assembly. The ITF Coupler is offered in a variety frequency bands compatible with various types of high frequency wireless systems.

### APPLICATIONS

- 4G LTE
- 5G LTE
- Base Stations
- Automotive
- Industrial

#### FEATURES

- Inherent Low Profile
- · Self Alignment during Reflow
- Excellent Solderability
- Low Parasitics

Ν

Termination

Better Heat Dissipation

### HOW TO ORDER



### **QUALITY INSPECTION**

Finished parts are 100% tested for electrical parameters and visual characteristics. Each production lot is evaluated on a sample basis for:

- Static Humidity: 85°C, 85% RH, 160 hours
- Endurance: 125°C, I<sub>R</sub>, 4 hours

### **TERMINATION**

Nickel/Lead Free solder coating compatible with automatic soldering technologies: reflow, wave soldering, vapor phase and manual.


### **OPERATING TEMPERATURE**

-40°C to +85°C

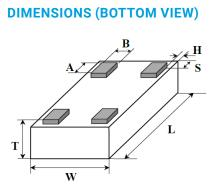
## **POWER HANDLING**

1W

### **TERMINALS (TOP VIEW)**

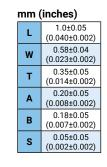


\* 50 Ohm external resistor must be placed between 50 Ohm terminal and GND plane

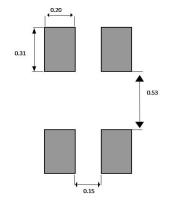


TR

Taped & Reeled



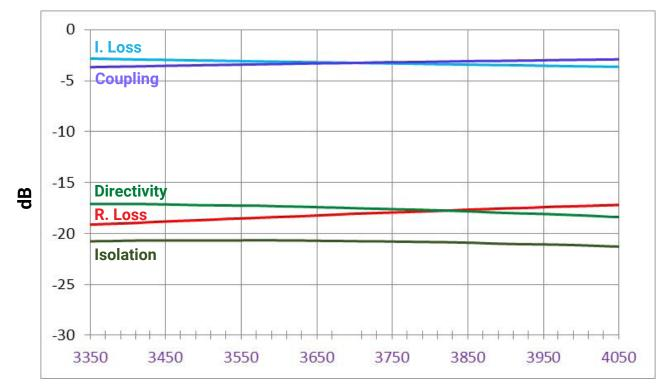
### **RECOMMENDED PAD LAYOUT (MM)**





Parameter	Min.	Тур.	Max.	Unit
Frequency	3400	3700	4000	MHz
Impedance	50			Ohm
Return Loss		-15		dB
Isolation	20			dB
Insertion Loss		-0.5	-0.8	dB
Amplitude Balance		0.6	1.2	dB
Phase Balance (relative to 90°)		2	5	Degrees
Power Handling			1	Watts

## **TYPICAL ELECTRICAL PERFORMANCE**



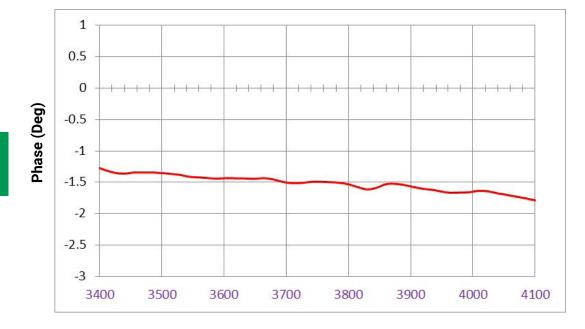
Frequency (MHz)

KYDEERA The Important Information/Disclaimer is incorporated in the catalog where these specifications came from or available online at www.kyocera-avx.com/disclaimer/ by reference and should be reviewed in full before placing any order.

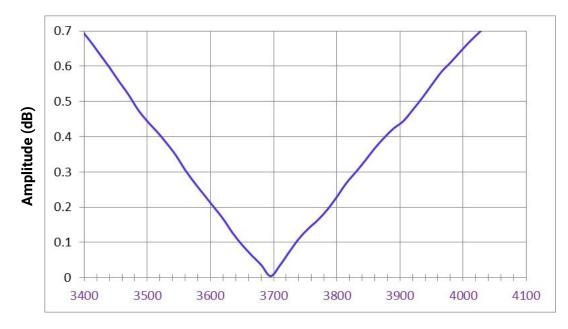
# Thin-Film RF/Microwave Directional Couplers DB0402 3dB 90° Coupler DB0402N3700ANTR



**PHASE BALANCE** 




## **AMPLITUDE BALANCE**



KYDCERE The Important Information/Disclaimer is incorporated in the catalog where these specifications came from or available online at www.kyocera-avx.com/disclaimer/ by reference and should be reviewed in full before placing any order.

# **Thin-Film RF/Microwave Directional Couplers** DB0402 3dB 90° Coupler DB0402N3800ANTR





### **ITF TECHNOLOGY**

The ITF 3dB LGA Coupler is based on thin-film multilayer technology. The technology provides a miniature part with excellent high frequency performance and rugged construction for reliable automatic assembly. The ITF Coupler is offered in a variety frequency bands compatible with various types of high frequency wireless systems.

### **APPLICATIONS**

- 4G LTE
- 5G LTE
- Base Stations
- Automotive
- Industrial

#### **FEATURES**

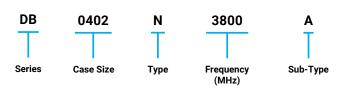
- · Inherent Low Profile
- Self Alignment during Reflow
- Excellent Solderability
- Low Parasitics

Ν

Termination

Better Heat Dissipation

### **HOW TO ORDER**



### **QUALITY INSPECTION**

Finished parts are 100% tested for electrical parameters and visual characteristics. Each production lot is evaluated on a sample basis for:

- Static Humidity: 85°C, 85% RH, 160 hours
- Endurance: 125°C, I<sub>R</sub>, 4 hours

### **TERMINATION**

Nickel/Lead Free solder coating compatible with automatic soldering technologies: reflow, wave soldering, vapor phase and manual.

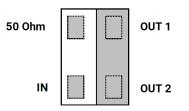
### **OPERATING TEMPERATURE**

-40°C to +85°C

## **POWER HANDLING**

1W

### **TERMINALS (TOP VIEW)**

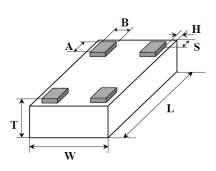


\* 50 Ohm external resistor must be placed between 50 Ohm terminal and GND plane




TR

Taped & Reeled



I	mm (inches)			
	L	1.0±0.05 (0.040±0.002)		
	w	0.58±0.04 (0.023±0.002)		
	т	0.35±0.05 (0.014±0.002)		
	A	0.20±0.05 (0.008±0.002)		
	в	0.18±0.05 (0.007±0.002)		
	S	0.05±0.05 (0.002±0.002)		

### **RECOMMENDED PAD LAYOUT (MM)**



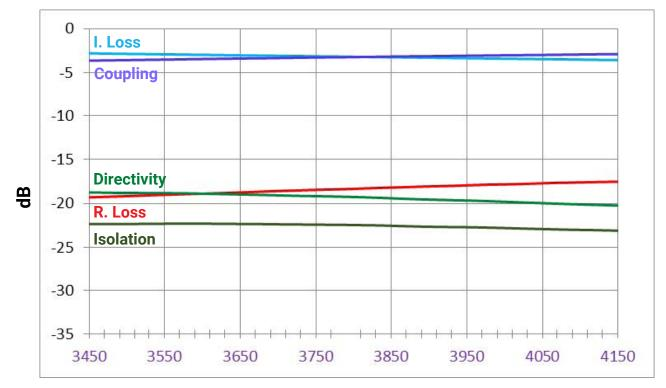
KIDCERE | The Important Information/Disclaimer is incorporated in the catalog where these specifications came from or available 1:XVXX

online at www.kyocera-avx.com/disclaimer/ by reference and should be reviewed in full before placing any order.



Parameter	Min.	Тур.	Max.	Unit
Frequency	3500	3800	4100	MHz
Impedance	50			Ohm
Return Loss		-15		dB
Isolation	20			dB
Insertion Loss		-0.5	-0.8	dB
Amplitude Balance		0.6	1.2	dB
Phase Balance (relative to 90°)		2	5	Degrees
Power Handling			1	Watts

# **TYPICAL ELECTRICAL PERFORMANCE**



Frequency (MHz)

The Important Information/Disclaimer is incorporated in the catalog where these specifications came from or available online at www.kyocera-avx.com/disclaimer/ by reference and should be reviewed in full before placing any order.

TDS-RFM-0092 | Rev 1

- RF MICROWAVE PRODUCTS -

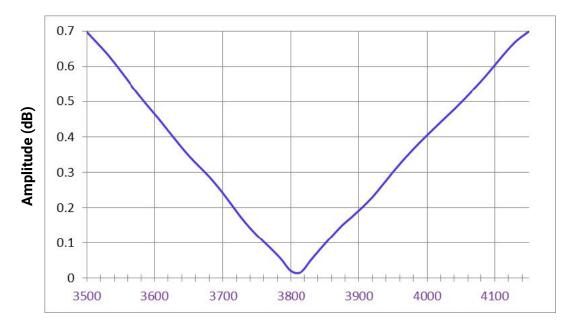
# Thin-Film RF/Microwave Directional Couplers DB0402 3dB 90° Coupler DB0402N3800ANTR



**PHASE BALANCE** 



## **AMPLITUDE BALANCE**



KYDCERE The Important Information/Disclaimer is incorporated in the catalog where these specifications came from or available online at www.kyocera-avx.com/disclaimer/ by reference and should be reviewed in full before placing any order.