



FEATURES

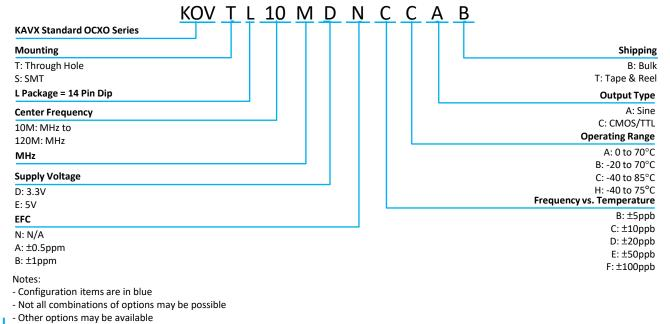
- Stratum 3E Compliant
- Thru Hole or Surface Mountable
- High Stability vs. Temperature
- Quick Warm-Up Time
- Low Age Rates
- Low Phase Noise
- 14-pin DIP Package

KYOCERA AVX's high performance OCXO product offering is a result of 90+ years of leading products within the Frequency Control Industry. Modern layout topologies enable KYOCERA AVX to engineer and manufacture robust designs for all applications.





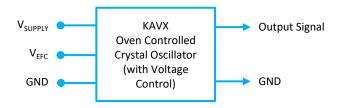
HOW TO ORDER



APPLICATIONS

- Network Infrastructure
- 5G Picocell
- Test and Measurement Systems
- GPS Precision Timing Devices
- Medical Devices
- Aerospace
- Industrial

BLOCK DIAGRAM



Note: If EFC Option "N" is used, connect V_{EFC} to GND





PERFORMANCE SPECIFICATIONS

Parameter	Conditions		Values	Unit	
		MIN	ТҮР	MAX	
Frequency Range		10		120	MHz
Initial Tolerance	@ +25°C (Nominal)			±100	ppb
Warm Up Time	To initial tolerance			3	Min
Frequency Stability					
vs. Temperature	Options B - (Max-Min)/2		±5		ppb
	Options C - (Max-Min)/2		±10		ppb
	Options D - (Max-Min)/2		±20		ppb
	Options E - (Max-Min)/2		±50		ppb
	Options F - (Max-Min)/2		±100		ppb
vs. Load	± 5% Δ in Load		±2		ppb
vs. Supply Voltage	± 5% Δ in supply		±2		ppb
ADEV (Short Term Stability)	T = 1 second		5E-11		
Aging	After 30 Days Operation				
Per Day				±1.0	ppb
1 st Year				±100	ppb
Supply Voltage (Vdd)	Option D	3.13	3.3	3.47	Vdc
	Option E	4.75	5	5.25	Vdc
Power Dissipation					
Start Up	@ +25°C (Nominal)			2.5	W
Steady State	@ +25°C (Nominal)		0.9		W
Electronic Frequency Control					
Voltage Range		0	Vdd/2	Vdd	Vdc
Frequency Range	Option N	0			ppm
	Option A	±0.5			ppm
	Option B	±1.0			ppm
Slope			positive		
Input Impedance			100		kΩ
Linearity			10		%

Note: Values typical of 10MHz units





PERFORMANCE SPECIFICATIONS

Parameter	Conditions		Values		Unit
Output Characteristics (CMOS/	TTL)	MIN	TYP	MAX	
High Output Level	Logic "1"	90% Vdd			Vdc
Low Output Level	Logic "0"			10% Vdd	Vdc
Rise/Fall Time				5	nSec
Duty Cycle		45	50	55	%
Load			15		pF
Output Characteristics (Sinusoid	d)	MIN	TYP	MAX	
Output Level			9.0		dBm
Spurious				-70	dBc
Harmonics				-40	dBc
Load		45	50	55	Ω

Parameter	Conditions	Values	Unit
Phase Noise		TYP TYP	
Phase Noise (10 MHz)	Tested at +25°C (Nominal)	Sinusoid CMOS	
	10Hz	-120 -120	dBc/Hz
	100Hz	-140 -140	dBc/Hz
	1kHz	-145 -145	dBc/Hz
	10kHz	-155 -150	dBc/Hz
	100kHz	-155 -155	dBc/Hz
Phase Noise (100 MHz)	Tested at +25°C (Nominal)	Sinusoid CMOS	
	10Hz	-90 -90	dBc/Hz
	100Hz	-120 -120	dBc/Hz
	1kHz	-145 -140	dBc/Hz
	10kHz	-155 -145	dBc/Hz
	100kHz	-155 -150	dBc/Hz

Note: Values typical of 10MHz units

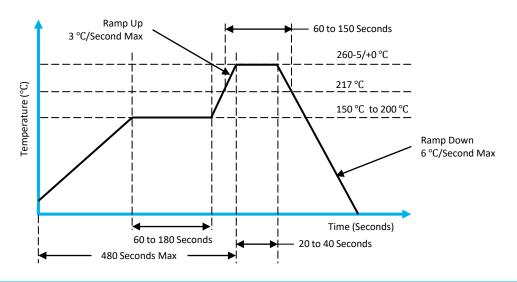


ENVIRONMENTAL COMPLIANCE

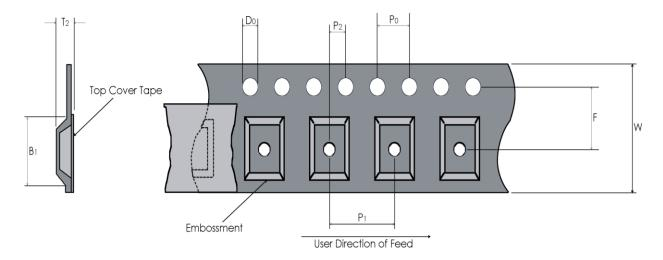
Parameter	Conditions		Values		Unit
		MIN	TYP	MAX	
Operating Temperature	Option A	0		+70	°C
	Option B	-20		+70	°C
	Option C	-40		+85	°C
Storage Temperature		-55		+100	°C
Seal	MIL-STD-202 Method 112 Test Condition D				
Mechanical Shock	MIL-STD-202, Method 213, Test Condition C				
Vibration	Mil-Std-202, Method 201				
Acceleration Sensitivity	10MHz output Vibration profile: 0.001G ² /Hz 10Hz to 2kHz		1.0		ppb/g
Stratum 3E	Holdover at 25 °C	-10		+10	ppb



ACCEPTABLE REFLOW PROFILE



TAPE AND REEL



Tape Dimensions (mm) Reel Dimensions (mm)							ons (mm)		
W	F	Do	Ро	P1	P2	B1	T2	Outside Dia.	Parts / Reel
24	10.5	1.5	4.0	20	2.0	17.0	11.8	330	250

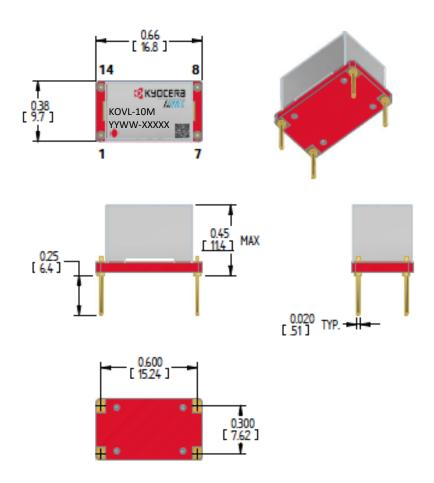
Notes:

- 1. Profile Classification per IPC/JEDEC J-STD-020C Pb-Free Small Body Assembly
- 2. Only the SMT version can be selected as a Tape & Reel shipping method
- 3. If Tape & Reel is required a MOQ of 200-piece increments are required.

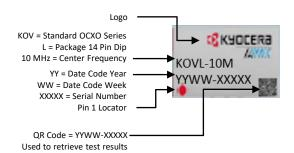




MECHANICAL SPECIFICATIONS - THROUGH HOLE



MARKING



Tolerances (mm) $.X = \pm 0.5$, $.XX = \pm 0.2$ unless otherwise specified

PIN	FUNCTION			
1	EFC / N.C.			
7	Ground			
8	RF Output			
14	Supply Voltage			







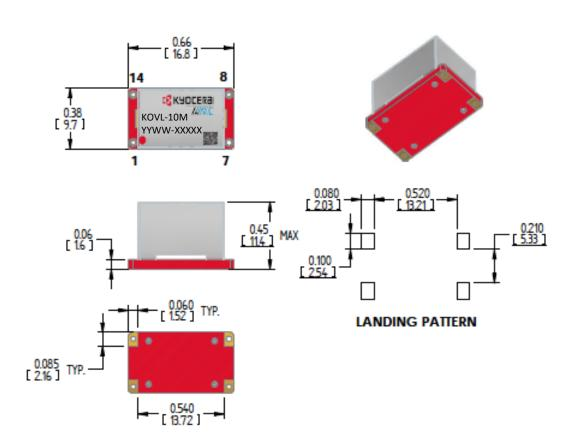
Notes

· Non-RoHS available upon request

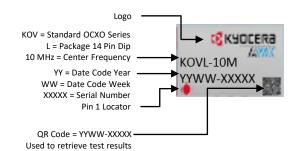




MECHANICAL SPECIFICATIONS – SURFACE MOUNT



MARKING



Tolerances (mm) $.X = \pm 0.5$, $.XX = \pm 0.2$ unless otherwise specified

PIN	FUNCTION			
1	EFC / N.C.			
7	Ground			
8	RF Output			
14	Supply Voltage			







Notes

· Non-RoHS available upon request

